

Export limits for Embedded Generators up to 200 kVA connected at Low Voltage

Standard Operating Procedure

Document number:	SOP 33-06
Issue number:	5
Status:	FINAL
Approver:	J Bridge
Date of approval:	3 July 2017





Export limits for Embedded Generators up to 200 kVA connected at LV

TABLE OF CONTENTS

1	PUR	POSE	3
2	SCO	PE	3
:	2.1	LIMITATIONS OF THIS PROCEDURE	3
:	2.2	ABBREVIATIONS AND DEFINITIONS	3
3	GEN	ERAL REQUIREMENTS FOR CONNECTION OF EG	4
4	LIMI	TED EXPORT EG SYSTEMS	4
5		IPLIANCE WITH EXPORT LIMITATIONS	
6		HNICAL REQUIREMENTS OF EG SYSTEMS	
		EXPORT LIMITS	
(6.2	OTHER TECHNICAL REQUIREMENTS	6
(6.3	BATTERY STORAGE SYSTEMS	7
	6.3.1	DC Coupled Battery and Solar Systems	7
	6.3.2	AC Coupled Battery Systems	8
7	CON	IMISSIONING TESTS AND SETTINGS TRACEABILITY	9
	7.1	COMMISSIONING TEST REQUIREMENTS	9
	7.2	FACTORY ACCEPTANCE TESTING AND TYPE TESTING	9
8	LIMI	TED EXPORT COMMISSIONING TEST REPORT	10
	8.1.1	Standard Control Settings	10
	8.1.2	Alternate Control Settings	10
	8.1.3	Loss of Communications	11
	8.1.4	Comments	11
	8.1.5	Test Report Sign Off	11
9	REF	ERENCES	12
10	SCH	EDULE OF REVISIONS	12
ΑF	PEND	IX A - INSTALLED CAPACITY	13

SOP 33-06

Export limits for Embedded Generators up to 200 kVA connected at LV

1 PURPOSE

The purpose of this Procedure is to describe the minimum requirements that must be met by the customer to connect an embedded generator with an individual or combined rating up to 200 kVA to AusNet Services' low voltage (230V single phase, 400V three phase) electricity distribution network. These requirements including export limits apply at the connection point to the AusNet Services electricity distribution network.

2 SCOPE

The Procedure applies to existing or proposed embedded generator (EG) systems which require or have a connection to AusNet Services' low voltage electricity distribution network through a single connection point.

The Procedure explains the general and technical requirements that must be met by the customer in order to first form a Connection Agreement with AusNet Services for an EG system. The procedure also sets out the requirement for customers to ensure continuing compliance with the the Connection Agreement, and therefore the need for any control schemes that interact with an EG, such as third party aggregation control, to always operate the EG within the agreed Export Limits.

The scope of this Procedure covers both common network connection methods for EG:

- Inverter Energy Systems (IES): applicable to solar photo voltaic (PV), wind power, hydro power, battery storage, fuel cells
- Synchronous or Induction generators: applicable to reciprocating engines (such as gas or diesel fired), wind power, hydro power.

2.1 LIMITATIONS OF THIS PROCEDURE

This Procedure does not preclude adherence to nor vary any other Regulatory requirements or obligations of the customer including the Electricity Safety Act, Electricity Industry Act, National Electricity Law, the Electricity Distribution Code including Clause 7 and Clause 4.8, other Standards, including AS3000, or any AusNet Services Policy, Procedure or Guideline e.g. Protection Policy.

AusNet Services does not approve individual products and as a result does not publish a list of approved products. It is the customer's responsibility to maintain their system to perform in accordance with their Connection Agreement. Variations from the agreed position could result in the EG system being "locked out" or other action being taken by AusNet Services in accordance with applicable laws to protect the safety of network operators and the public as well as the security of the network.

2.2 ABBREVIATIONS AND DEFINITIONS

Specific terms and abbreviations used in this document are defined in Table 1.

Table 1 Abbreviations and definitions

Term	Definition
Approved Inverter	An inverter which complies with AS4777 and listed in <i>Tested and Approved Grid Connected Inverters</i> as in force from time to time and available at http://www.cleanenergycouncil.org.au
Company Representative	A person authorised by the customer's EG installation company to verify that the limited export system performs as required by this Procedure and complies with the Connection Agreement.
Connection Agreement	An agreement between AusNet Services and an EG customer or owner, by which the EG is or will be connected to the distributor's distribution system
Connection Point	The agreed point of supply established between AusNet Services and the customer

Export limits for Embedded Generators up to 200 kVA connected at LV

Embedded Generator (EG)	A generator of any type, including a battery storage system that is connected to the AusNet Services distribution network. An EG may be installed behind the meter within a customer's Electrical Installation, or connected directly to the distribution network.
Electrical installation	Means any electrical equipment at a customer's supply address that is connected to, but not a part of, the AusNet Services distribution network.
Energy Source	An available energy source either chemical, renewable, potential energy, requiring conversion from one kind of power to another kind suitable for connection to the electricity grid. Examples include wind, hydro, battery energy storage, fuel cell or solar.
Export Limit	Limit on the export of electricity to the AusNet Services distribution network at the connection point.
Installed Capacity	The Rating of one or more EG system installed within an electrical installation, Refer also to Attachment A.
Inverter Energy System (IES)	An EG system comprising one or more inverters together with one or more energy sources (which may include energy storage) and controls.
Proponent	Person/Company liaising with AusNet Services. The Proponent will be the customer or their representative (generally this would be the installer although it could be a consultant or designer).
Rating	The continuous or nominal rating of the EG system in kVA

3 GENERAL REQUIREMENTS FOR CONNECTION OF EG

All EG systems require a Connection Agreement with AusNet Services. Approval to connect an EG system is only granted by AusNet Services after entering into a Connection Agreement (even if the system is limited to zero export). Where approval is being sought for a limited export EG system, and where the total system Installed Capacity is greater than the Export Limits in Table 2, a Commissioning Test Report will be required, and approval to connect will be revoked if the Commissioning Test Report is not provided within a satisfactory timeframe.

The proponent must submit a single line diagram up to the single connection point showing all EG systems and information on proposed protection systems. AusNet Services will review these proposals for inclusion in the Connection Agreement, prior to installation.

The limited export features must not interfere in any way with the normal functions of the EG system, in particular its power quality, electrical safety and protection functions including the anti-island protection as required by AS4777.

4 LIMITED EXPORT EG SYSTEMS

A limited export may be specified by the customer when the proposed EG system Installed Capacity and the connection requirements for the proposed EG system result in breaches in AusNet Services network planning policy, network limitations or the need to upgrade assets in the electricity network. The customer can either agree to limit the export of the EG system or contribute to the cost of upgrading the network to enable export of the required level of generation.

When network limitations exist, a zero export system will normally be recommended, however other proposals for limited or reduced export will be considered. Note that connection of limited export systems usually involve additional cost to the customer for AusNet Services to undertake review of the proposed control mechanism and also to provide test reports to AusNet Services to confirm system performance.

Additional requirements may be specified following detailed review of the system proposal.

Export limits for Embedded Generators up to 200 kVA connected at LV

5 COMPLIANCE WITH EXPORT LIMITATIONS

It is the Proponent's responsibility to ensure that the system is installed and commissioned in accordance with all the appropriate regulations and it is the ongoing responsibility of the customer to ensure that the export limit is tested and maintained through the life of the installation in accordance with the Connection Agreement. It is important for the customer to ensure that any control schemes that interact with the EG, such as third party aggregation control, only always operate the EG within the agreed Export Limits set by the Connection Agreement.

AusNet Services will monitor compliance with the Connection Agreement conditions via the customers metering data, random audit and other ad hoc information sources, including aerial maps and field inspection reporting. Non-compliance with the Connection Agreement could result in the EG system being "locked out" or other action being taken by AusNet Services in accordance with applicable laws to protect the safety of network operators and the public as well as the security of the network.

6 TECHNICAL REQUIREMENTS OF EG SYSTEMS

6.1 EXPORT LIMITS

Unless network constraints exist, AusNet Services allows export of energy from EG systems up to the limits outlined in Table 2. If no export limitation function exists in the EG system, then the installed capacity of the system must be less than the applicable export limit in Table 2.

For small embedded generation systems where power factor is set to 1.0 by default, the real power rating (measured in kW) is equivalent to the apparent power rating (measured in kVA) and the two units may be used interchangeably.

Limited export systems <u>must</u> comply with the requirements of AS4777.1 2016, Clause 3.4.8 for *Soft Limit* export control (including hybrid and multiple mode connected EG's) and the net export limit at the connection point will not exceed the limits outlined in Table 2.

NOTE: The transitional period of 18 months for the application of Clause 3.4.8 provided in the Preface to AS4777.1 2016, does not apply to this Procedure, and compliance with the AS4777.1 2016, Clause 3.4.8 is mandatory.

Table 2 Maximum Export Limits

Customer Load Number of Phases	Maximum Export Limit			
SYSTEMS CONNECTED BACK TO A <u>SWER</u> TRANSFORMER				
Single Phase 230 V	3.5 kVA			
Two Phases 230/460 V	7.0 kVA - Maximum 3.5 kVA per phase			
SYSTEMS CONNECTED BACK TO A SINGLE PI	HASE TRANSFORMER			
Single Phase 230 V	5.0 kVA			
Two Phases 230/460 V	10.0 kVA - Maximum 5.0 kVA per phase			
SYSTEMS CONNECTED BACK TO A THREE PH	ASE TRANSFORMER			
Single Phase 230 V	5.0 kVA			
Two Phases 230/400 V	10.0 kVA - Maximum 5.0 kVA per phase			
Three phases 230/400 V and less than or equal to 15 kVA	Maximum 5.0 kVA per phase			
Three phases 230/400 V and greater than 15 kVA	To be reviewed on a case by case basis.			

Export limits for Embedded Generators up to 200 kVA connected at LV

6.2 OTHER TECHNICAL REQUIREMENTS

A range of other technical requirements that the customer must be aware of and comply with are summarised in Table 3 and Figure 1.

Table 3 Technical Requirements for EG connections

REQUIREMENT	DETAILS				
Load Balance	It is required that the export of power from an inverter system is balanced as required by AS4777.2 Clause 5.10 and 8.2. The Soft Export limit must comply with AS4777.1 Clause 3.4.8.3.				
		The settings for Central phase balance protection as required by AS4777.1 Clause 3.4.4.2 shall comply with SOP 11-16.			
		Disconnection Time	Setting		
	Phase Balance Protection	2 sec	20 A*		
	*max imbalance between any two phas	ses, note – negative or zero sequence of	current protection is not acceptable.		
	The electrical installation lo the customer Distribution C	ad or export must be maint ode obligation as outlined in			
Location of Export Monitoring	Limited export systems mu the customer's meter so as electrical installation				
System Accuracy	setting except for zero exportant for the export setting. Each	Overall system performance export settings must be maintained at +/-5% of the setting except for zero export setting which must incorporate a plus zero accuracy for the export setting. Each phase of a limited export system must be monitored and CT's shall have an Accuracy Class 1 or better as required by AS60044.1 for measuring current transformers.			
Maximum Installed Capacity	The Maximum Installed Capacity is measured against the total Rating of Energy Systems as per Appendix A, whether or not the EG system is export limited.				
	The Maximum Installed Capacity for all embedded generation systems connected to the connection point is limited to the agreed supply capacity for the load at that site in accordance with the Deemed Distribution Contract, Tariff conditions, or other agreed capacity.				
	As guidance, typical residential installations have a 40A supply capacity that can support a nominal Maximum Installed Capacity per phase of up to 10 kVA, as long as exports are limited to between 3.5kVA and 5.0kVA as per Table 2.				
The Maximum Installed Capacity for all embedded generation systems of to a transformer per phase is also limited to 100% of each phase winding transformer.					
	Export limits as per Table 2 must be adhered to, and other criteria which only impact on non-limited export systems are to remain. All connections applications may also be subject to a technical assessment before approval is granted to connect. In some cases this may result in allowable installed capacities and/or export limits being being lower than set out in Table 2 and Table 3.				

SOP 33-06 **AusNet Services**

Export limits for Embedded Generators up to 200 kVA connected at LV

4.7 Load balance

- 4.7.1 A customer must ensure that the current in each phase of a three phase electrical installation does not deviate from the average of the three phase currents:
 - by more than 5% for a standard nominal voltage up to 1 kV; and (a)
 - by more than 2% for a standard nominal voltage above 1 kV. (b)
- 4.7.2 Despite clause 4.7.1, deviations are permissible for periods of less than 2 minutes:
 - up to 10% for a standard nominal voltage up to 1 kV; and (a)
 - (b) up to 4% for a standard nominal voltage above 1 kV.

Figure 1 Load Balance requirements¹

6.3 **BATTERY STORAGE SYSTEMS**

The specific connection requirements described in this section for energy storage systems (which in most cases utilise batteries) are in addition to the requirements of Clause 6.1 and 6.2, above.

All grid connected battery storage systems:

- 1. are defined as generator connections and as a result must meet all requirements for embedded generators.
- 2. will require a Connection Agreement between the Customer and AusNet Services to permit the connection, irrespective of whether the battery system is intended to export to the network or not.

Export from a storage system has traditionally not been considered or even permitted due to the potential to export energy for profit under premium feed-in tariffs intended for solar power only. Feed-in tariffs that are now available for new EG connections do not generally make it economically attractive to export energy from a battery system. The major use of storage in this environment is to enable a customer to maximise their self-consumption from a solar PV system. A storage system may also be designed to charge at cheaper offpeak times and discharge to offset customer load during peak price periods. Some storage systems are able to operate in multiple modes, being grid connected and also operate independent of the electricity grid including backup power supply provision.

Technology and the National Market Rules have moved to enable revenue streams to EG customers for export of energy from small scale generation systems at times when the electricity market requires additional generation or to meet local peak load requirements. This brings about the possibility of storage systems exporting into the AusNet Services network.

It is therefore important to define the total EG rated capacity at a site, inclusive of battery storage, as well as the agreed Export Limit as per the Connection Agreement.

The following sections are for information and describe the two main categories of EG designs that combine battery storage with solar PV.

6.3.1 DC COUPLED BATTERY AND SOLAR SYSTEMS

From a network connections perspective these are the simplest battery and solar systems as they utilise only one inverter. The batteries and solar are coupled together on the DC side of the inverter. This design is usually applied in new installations, rather than retrofits of storage onto existing solar PV. The Inverter must comply with AS 4777 requirements.

Issue 5

Victorian Electricity Distribution Code

Export limits for Embedded Generators up to 200 kVA connected at LV

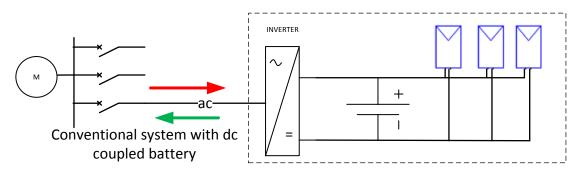


Figure 2 Example of a DC coupled solar and battery storage system

6.3.2 AC COUPLED BATTERY SYSTEMS

The following diagram explains simply the concept of AC coupled system, where the battery and solar elements have separate inverters that are coupled together on the AC side. Each grid connected inverter must be compliant with AS4777 and disconnect from the electricity network when the grid is not available. This coupling arrangement is often utilised to integrate a battery storage system into an existing conventional solar PV system.

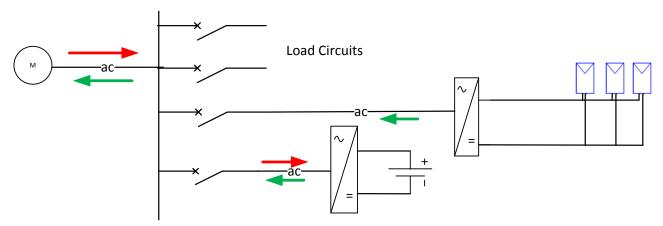


Figure 3 Example of an AC coupled solar and battery storage system

Without limited export control that complies with this Policy, AC coupled systems are able to export the full capacity of the solar inverter plus the battery inverter ratings.

Therefore if the aggregate Rating of the solar PV system and battery system exceeds the Export Limits in Table 2 then the system will need to be designed for connection as a limited export system, where the inverters are automatically controlled to ensure that the agreed Export Limits are not breached.

Issue 5 3 July 2017 8 of 14

Export limits for Embedded Generators up to 200 kVA connected at LV

7 COMMISSIONING TESTS AND SETTINGS TRACEABILITY

Confirmation that the performance of the EG system is compliant with the Connection Agreement, including the agreed Export Limit, must be established by the Proponent at the time of first commissioning and connection to the network and the customer must ensure continued compliance as per Section 5.

7.1 COMMISSIONING TEST REQUIREMENTS

An EG installation does not require a Commissioning Test Report where the total system Installed Capacity is less than the Export Limits in Table 2, or evidence of Factory Acceptance Testing <u>and</u> security of inverter settings (refer Section 7.2) has been provided.

A Commissioning Test Report is required for approval of a limited export EG system, where the total system Rating is greater than the Export Limits in Table 2. Approval to connect will be revoked if the Commissioning Test Report is not provided within a satisfactory timeframe. The Commissioning Test Report is also required to ensure compliance with AS4777.1 Clause 7.6 (g).

A Commissioning Test Report must be completed and returned to AusNet Services before a limited export system is able to be permanently connected to the electricity network. Relevant Commissioning Test results for a limited export system are to be provided in the format shown in Section 8 or similar.

The Commissioning Test should be undertaken by a suitably trained and authorised tester utilising instruments of accuracy commensurate with the test requirement. The test results must be authorised by a Company Representative who is able to accept full responsibility and liability for the test results.

The proponent shall provide an opportunity for AusNet Services to witness any tests if requested. AusNet Services may request any tests to be repeated if the test results do not demonstrate compliance with the agreed performance.

7.2 FACTORY ACCEPTANCE TESTING AND TYPE TESTING

An exception to the above requirement for commissioning tests is granted where the total system control scheme undergoes a similar Factory Acceptance Test (FAT) or Type testing, for compliance with Section 6 above prior to dispatch from the manufacturer, and where inverter settings are secure and cannot be altered during the installation process.

Details:

- 1. the FAT must be traceable to the manufacturer or their approved local agent
- a copy of the manufacturer's FAT report is to be provided to AusNet Services
- 3. for single EG device systems (e.g. solar PV panels, storage and inverter) Type Testing by the Manufacturer is acceptable provided the Manufacturer or their agent takes responsibility for the initial on site performance of the system and a copy of the full Type Test Laboratory Report is provided to AusNet Services.

Export limits for Embedded Generators up to 200 kVA connected at LV

8 LIMITED EXPORT COMMISSIONING TEST REPORT

This Limited Export Commissioning Test Report, or equivalent, is to be completed by the Proponent and returned to AusNet Services in order for network connection under a Connection Agreement.

8.1.1 STANDARD CONTROL SETTINGS

Method: Site generation must be greater than the Limited Export Setting. Measure actual export kVA with test load connected. Turn off test load so that the resultant export momentarily exceeds the Limited Export Setting, and record results. Test load is recommended to be at least 1kW.

Test results: Standard control settings						
Contracted Limited Export Setting kVA	Actual kVA export (+/- 5%) prior to test	to Export Limit after test load is removed	Actual kVA export (+/- 5%) after test load is removed and stabilised	Test_Result Pass/Fail		
kVA	kVA	sec	kVA			

8.1.2 ALTERNATE CONTROL SETTINGS

If the agreed Export Limit is relatively high compared to the Rating of the EG system and the amount of generation is insufficient to reach the Export Limit, it is acceptable to temporarily change the export limit setting in the system controller to an alternate lower setting (such as 1kVA) in order to demonstrate system performance and compliance

Method: Reprogram Limited Export setting to nominated export Test Value kVA_{test}. Site generation must be greater than the Test Value. Measure actual export kVA with test load connected. Turn off test load so that the resultant site export momentarily exceeds the export Test Value, and record results. Test load is recommended to be at least 1kW. Once test is completed, reprogram the inverter Limited Export setting to the Contracted Limited Export Setting.

Nominated Test Value kVA _{test}	kVA	Setting altered to Test Value (date and time)	
---	-----	---	--

Test results: Alternate control settings						
Nominated Test Value kVA _{test}	Actual kVA export (+/- 5%) prior to test	Time (sec) to return to Test Value after test load is removed (Required to be less than 15 sec)	Actual kVA export (+/- 5%) after test load is removed and stabilised	Test Result Pass/Fail		
kVA	kVA	sec	kVA			

|--|

Export limits for Embedded Generators up to 200 kVA connected at LV

8.1.3 LOSS OF COMMUNICATIONS

Refer to AS4777.1 Clause 3.4.8.3

Test to perform	Expected	Initial Output kVA (must be greater than Export Limit)	Reduced Output kVA after loss of signal	Comments	Result Pass/Fail
Loss of signal path from sensing device to Inverter Energy System	Reduce IES output to or below Contracted Export Limit	kVA	kVA		

Test	Expected	Actual time (sec)	Comments	Result Pass/Fail
Reconnection Time upon restoration of communications	Min 60 sec	sec		

8.1.4 COMMENTS			

8.1.5 TEST REPORT SIGN OFF

Tested By	
Signature	
Full Name	
T un rearrie	
Company	
ACN/ABN	
Date	

Export limits for Embedded Generators up to 200 kVA connected at LV

9 REFERENCES

Document ID	Document Title		
SIR's	Victorian Service and Installation Rules 2014		
Essential Services Commission	Distribution Code		
AS3000	Wiring Rules		
AS4777	Grid connection of energy systems via inverters Parts1and 2		
SOP 11-16	Protection requirements for Embedded Generators		
AusNet Services' minimum system requirements	All Inverter Energy System Installations Including Battery And Photovoltaic Systems. (Available on AusNet Services web site)		

10 SCHEDULE OF REVISIONS

Issue	Date	Author	Details of Change	
1	13/3/2014	M Rankin	Initial Document	
2	30/09/2015	M Rankin	Updates and addition of section on PV panel oversizing	
3	13/10/2015	B Colavizza	Administrative update	
4	17/03/2017	M Rankin	Inclusion of Storage Systems and major review	
5	03/07/2017	M Rankin	Update export limit per phase and Appendix A	

Export limits for Embedded Generators up to 200 kVA connected at LV

APPENDIX A - INSTALLED CAPACITY

Individual Ratings are determined according to the following to reflect the maximum capacity available to the network from the Energy Source.

- 1. Inverter Energy Systems (IES): the sum per phase of the total rating of all inverters (including all solar inverters, battery inverters, hydro inverters, wind inverters, fuel cell inverters etc)
- 2. Non IES: total rating of all synchronous or induction generators and alternators (incl all engine driven, wind, hydro etc)

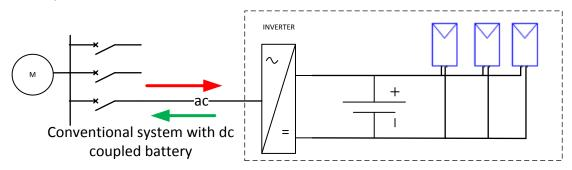
SOLAR AND BATTERY SYSTEM EXAMPLES

Examples of combined or "hybrid" solar and battery system designs are shown below. Many other variations in installation design are possible, but generally installation design can be divided into "AC coupled" and "DC-coupled" approaches.

DC Coupled Systems

From a network connection perspective, DC coupled systems are the simplest solar and battery systems as they utilise only one inverter. The batteries and solar are coupled together on the DC side of the inverter. This design is usually applied in new installations, rather than retrofits of storage onto existing solar PV.

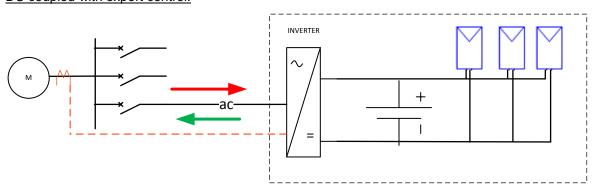
DC coupled and inverter controlled:



Installed Capacity = the common inverter rating.

Not export limited.

DC coupled with export control:



Installed Capacity = the common inverter rating

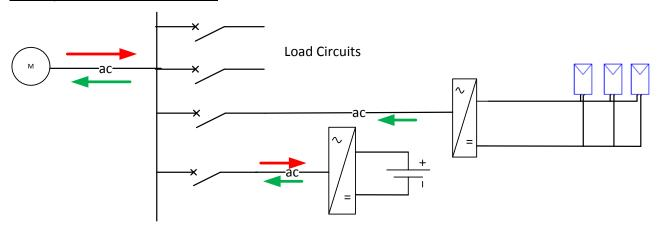
Export is able to be limited by local measurement of power at connection point, with control of common inverter. Export control can be either achieved within the inverter or controlled via an external controller (not shown

Export limits for Embedded Generators up to 200 kVA connected at LV

AC Coupled Systems

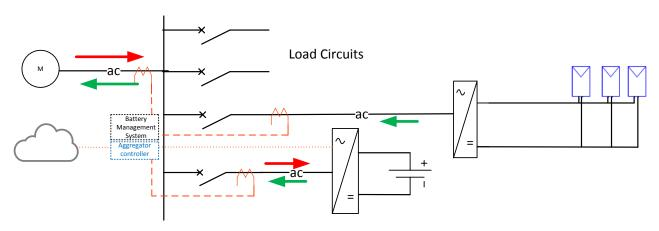
The following diagram explains simply the concept of AC coupled systems. Each grid connected inverter must be compliant with AS4777 and disconnect from the electricity network when the grid is not available. This coupling arrangement is most often utilised to integrate a battery storage system into an existing conventional solar PV system.

AC coupled and inverter controlled:



Installed Capacity = solar inverter rating + battery inverter rating Not export limited.

AC coupled with export control and remote signalling:



Installed Capacity = solar inverter rating + battery inverter rating

Export is able to be limited by local measurement of power at connection point, with control of one or more inverters.

Note: Aggregator Control module is separate and optional but must not interfere in any way with the limited export control or over-ride the export limit as established by the Connection Agreement.